Species, Age and Sex Identification of Ducks Using Wing Plumage

> RESEARCH LIBRARY US DEPARTMENT OF THE INTERIOR US GEOLOGICAL SURVEY NATIONAL WETLANDS RESEARCH CENTER 700 CAJUNDOME BLVD LAFAYETTE LA 70506-3152

By

Samuel M. Carney Washington, D.C. 1992

U.S. Department of the Interior U.S. Fish and Wildlife Service

QL 696 .A52 C37 1992

# Species, Age and Sex Identification of Ducks Using Wing Plumage

By

Samuel M. Carney Washington, D.C. 1992

U.S. Department of the Interior U.S. Fish and Wildlife Service

Procedures have been developed over the past 30 years for managing the take of waterfowl by hunters. Wings of ducks contributed voluntarily to the U.S. Fish and Wildlife Service by hunters are examined each year by experts. This procedure involves the determination of species, sex, and age of ducks through an examination of these detached wings. Many persons skilled at examining wings of ducks have retired in recent years. We became concerned that these skills might be lost to future generations if not properly documented. Documenting such skills is difficult. Subtle differences in feather color and feather texture are used to distinguish young ducks from adult ducks and males from females. Printed words and pictures have their limitations, but we hope this publication captures the technique and preserves it.

Min France

U.S. Fish and Wildlife Service

# TABLE OF CONTENTS

Introduction	1
Feather groups of the duck wing	2
Mallard	
American black duck	
Mottled duck	13
Gadwall	16
American wigeon	19
Green-winged teal	
Blue-winged and cinnamon teals	
Northern shoveler	
Northern pintail	
Wood duck	
Harlequin duck	42
Steller's eider	
Separation of redhead and canvasback	
Redhead	49
Canvasback	
Separation of greater and lesser scaups	
Greater scaup	
Lesser scaup	
Ring-necked duck	
Separation of common and	
Barrow's goldeneyes	75

Common goldeneye	75
Barrow's goldeneye	81
Separation of bufflehead and	
hooded merganser	86
Bufflehead	
Hooded merganser	92
Separation of red-breasted and	
common mergansers	96
Red-breasted merganser	
Common merganser	
Separation of oldsquaw, black scoter,	
and surf scoter	105
Oldsquaw	106
Black scoter	
Surf scoter	
White-winged scoter	
Common eider	
King eider	
Ruddy duck	
Fulvous whistling duck	
Black-bellied whistling duck	
Appendix: Key to duck species	
TT	

# INTRODUCTION

This publication contains procedures used by the U.S. Fish and Wildlife Service to determine the species, sex and age composition of the harvest of North American ducks using detached wings contributed by hunters. Original studies of the use of duck wings for this purpose began in 1958 and were led by the author and A.D. Geis. Others contributing to these studies include R.L. Croft, E.M. Martin, A.N. Novara, L.D. Schroeder, M.G. Smart, and M.F. Sorensen. Major suppliers of known-age specimens include: W. Anderson, R.S. Billard, A.J.Erskine, D. Hall, A.S. Hawkins, C. Hoffpauir, L.R. Jahn, R. L. Jessen, F.B. Lee, J.J. Lynch, R.K. Martinson, D.P. Olson, R.P. Osbolt, C. Ritcey, R.N. Smith, H.E. Spencer, V.D. Stotts, and J. Takekawa. R.I. Smith edited the text, A.J. Godin prepared Figure 2, Larry Ketchum Photography took the pictures, and R.E. Cummins typed the manuscript.

The Waterfowl Parts Survey became the means by which large samples of duck wings were obtained. This survey became national in scope in 1961. Collection of goose tails was added to the survey in 1962. Packages of envelopes are mailed to selected hunters who return wings from shot ducks and tail feathers from shot geese by mail to collection points throughout the United States where they are examined to determine species, sex, and age.

For readers who are interested in more detailed information on the development and testing of procedures described in the following pages, copies of a more technical report, which was prepared by the author, are available by writing to Waterfowl Harvest Surveys, U.S. Fish and Wildlife Service, 10800 Laurel-Bowie Road, Laurel, Maryland 20708-3600. That report, titled Observations on Sexing and Aging Ducks Using Wings, makes several points that must be understood by anyone who plans serious use of these techniques. The procedures presented here vary among species in the degree to which they accurately identify the age and sex of duck wings. Accuracy varies according to skills of the observer. Some individuals become highly skilled after examining large numbers of duck wings, while other individuals never develop the ability to detect subtle differences in feather

texture and feather quality with high levels of proficiency. Levels of skill will decline if techniques are not practiced with regularity.

Terminology related to age must be clarified. An immature wing possesses one or more characteristics known to be associated with ducks hatched in the most recent nesting season. Since the term *immature* often refers to maturing processes not related to plumage, *juvenal* might have been more appropriate. Nevertheless, after 30 years of use in this context, introducing another age designation would serve no purpose. All wings not possessing characteristics associated with the most recent hatch are classified as adult except those of yearling male eiders which are identified as being from *sub-adults*.

To determine the species, age, and sex of ducks from detached wings, a worker must be familiar with the various feather groups (Figure 1). The first step is to determine the species represented. A key to species is included as an appendix to this publication. Usually, slight differences in feather shape, color, pattern, wear, or replacement are sufficient during the fall and winter to separate immatures from adults. Age determination is a step-by-step search for one or more traces of immature plumage. Wings on which no traces of immaturity can be found, or in some cases those that have positive adult characters, are considered to be from adults.

During their first fall and winter immatures of many of the more common species of ducks molt certain wing-feather groups located near the body and replace them with adult-type feathers. Those feathers that are replaced include the tertials, greater tertial coverts, post humerals, and scapulars. Scapulars are of limited use in classifying wings because most hunters do not include scapulars on the wings they remove. Tertials, as defined here, are actually the more proximal secondaries, which are generally different in size, shape, and color from their more distal counterparts. These feathers are often sexually dimorphic and usually molt with adjacent body feathers. Post humerals are feathers attached to the humerus. They lie between the tertials and scapulars. They usually molt with adjacent body feathers. Greater coverts are the first row continued on page 4

# FEATHER GROUPS OF THE DUCK WING

<b>REMIGES:</b> (Flight feathers)			
Alula:	The feathered "thumb" of the bird wing		
Primaries:	Flight feathers attached to the hand (manus)		
Secondaries:	Flight feathers attached to the forearm (ulna)		
Tertials:	Incorrect (morphologically) but used here to designate the more prox- imal secondaries which are generally different in size, shape, and color from their more distal counterparts, are often sexually dimorphic, and usually molt with adjacent body feathers.		
Post humerals:	Feathers attached to the humerus. They lie between the tertials and scapulars, usually molting with adjacent body feathers.		
Scapulars:	Feathers of the humeral (upper arm) feather tract. These lie on either side of the back and may partially cover a folded wing. They usually molt with adjacent body feathers. (Not shown)		
Axillars:	Elongate feathers growing in the "armpit" region and closing the space between the spread wing and the body		
WING COVERTS: (Cover flight feathers)			

# Greater coverts:The first row of feathers overlying the flight feathers, identified by the<br/>particular feathers they cover as primary, secondary, or tertial coverts.Tertial coverts:Those greater coverts that overlie the tertials. Designated separately<br/>here because they are sexually dimorphic in adults of several species<br/>and usually molt with the adjacent body feathers.Middle coverts:The next row of coverts.Lesser coverts:The next several rows of coverts.Marginal coverts:An indefinite number of rows anterior to the lesser coverts

S. -

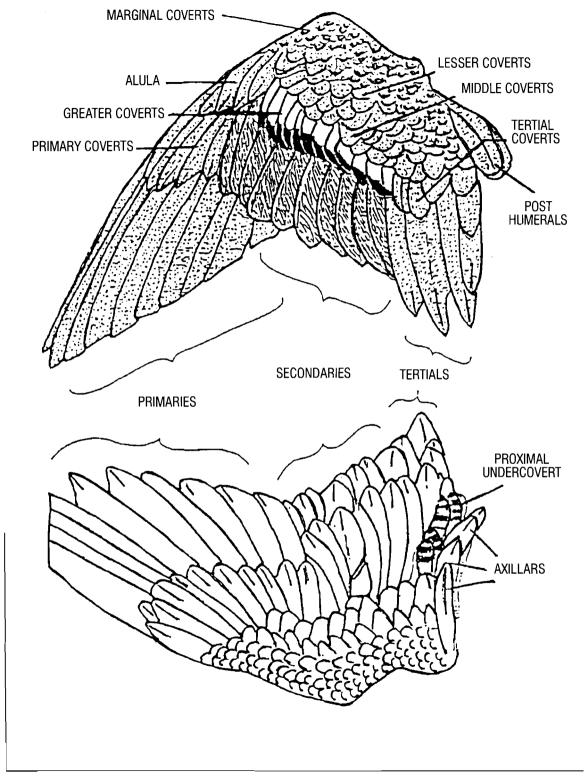
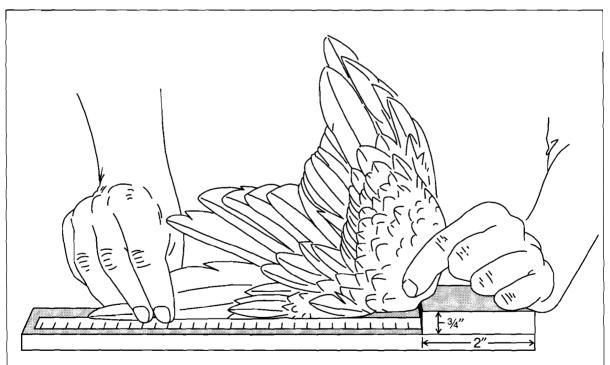


Figure 1. Feather groups of a typical dabbling duck wing

of feathers overlying the flight feathers, identified by the particular feathers they cover as primary, secondary, or tertial coverts. Greater tertial coverts are those greater coverts that overlie the tertials. They are designated separately because they are sexually dimorphic in adults of several species and often molt with the adjacent body feathers. The degree to which these feathers are replaced is quite variable, even among closely related species. Southern nesting duck species may initiate upperwing molts in the fall rather than in the spring. Fall wing molting occurs among wood ducks, mottled ducks, and whistling ducks. Such molting reduces the accuracy of immature wing identification in the fall and winter.

Male wings on most North American ducks are slightly larger than those of females. For a few species, this difference is large enough to permit separation of the sexes using wing measurements. The procedure for measuring duck wings applies to both fresh wings and wings with varying degrees of stiffness, as they are commonly received through the Waterfowl Parts Survey. To ensure uniformity, all measurements are made using a standardized procedure and measuring board (Figure 2). Measurements are referred to as wing notch-length.

Tables have an advantage over keys in that the color, shape, or texture of a particular group of feathers can be compared on one page across the four age and sex categories. Unlike keys, tables do not lead one directly to the answer. Despite this limitation, most people prefer tables to keys. Therefore, tables are used in this publication to present information on individual species. Wing characteristics are not always listed in the same sequence for each species. They are listed in the sequence in which they can be most efficiently used. A brief narrative, which identifies the most frequently used wing characters in a table, accompanies most tables.



Place the heel of one hand over the end of measuring board and grasp wing in the area of the radius and ulna. Pull until wooden block seats tightly into the notch at the bend of the wing. Flatten the leading edge of the wing and note the length of the wing at the longest primary.

Note: If primary quills are not completely grown, the measurement is not valid.

Figure 2. Procedure for measuring wings

# MALLARD

### Sex Determination

The white bar anterior to the speculum extends onto the greater tertial coverts on all female wings but terminates at the proximal edge of the speculum on nearly all male wings. Approximately  $2^{1}/_{2}-3$ percent of males show some white edging on their tertial coverts. Adult males can be identified because the white is not continuous with that over the secondaries. Immature males with white over the tertial coverts are difficult to tell from immature females. The white bar is the easiest sex character to use, because of its high degree of reliability and the fact that it is rarely lost when a wing is detached.

Vermiculated scapulars are found only on males. Early in the hunting season (September and October) many males possess barred scapulars which are remnants of their summer plumage.

Proximal underwing coverts are vermiculated or flecked on adult and most immature males. These feathers are barred on females and on a few immature males.

### Age Determination of Males

Immature tertials are often frayed and faded, usually narrow, and lack the pearly color of adult tertials. By late November immature tertials are replaced by first winter tertials, identical in appearance to adult feathers. At the same time, immature tertial coverts may be replaced by coverts which are broader, unfrayed, and similar to adult coverts and thus differ from adjacent immature coverts, which have not been molted. Many immature males have light edging on the inner webs of the most distal primary coverts. Adult males do not show this character. Middle coverts of immatures are narrower and more trapezoidal than those of adults. Occasionally, these feathers on immature males are worn and/or have light edges. This type of edging does not occur on the middle coverts of adult males.

### Age Determination of Females

Tertials that are frayed and/or faded are remnants of immature plumage and are found only on immature ducks. Tertial coverts of immatures are often frayed, faded, and narrow, and the two most proximal often lack the white of the speculum bar. As with males, greater tertial coverts of immatures may be replaced. Conspicuous light edging on the inner webs of the four most distal primary coverts is found only on immatures. Adults may have minute or no edging on these coverts. Middle coverts of immatures tend to be narrow and trapezoidal, while those of adults are broadly rounded.

Wing	Male		Female	
Character	Adult	Immature	Immature	Adult
Scapulars	Vermiculated or barred or both		Barred	
Proximal	Flecked to vermiculated		Barred	
underwing coverts		Sometimes barred	l	
Greater tertial	Dull gray to reddish brown, no	white edging	Brown, one or more with white	e edging
coverts	Tips form smoothly rounded arcs, rarely frayed or faded, edging usually broad extending well toward body	Tips generally slightly triangular frayed or faded	r to trapezoidal; often much	Tips form smoothly rounded arcs, rarely frayed or faded;
			"White edging often narrows proximally	edging usually broad extending well toward body
		After molt: Similar to adult male	After molt: Similar to adult female	
Tertials	Broad, pearly gray, no edging, rarely frayed or Adult type feathers may be grow		frayed or faded near tips. wing in December or later	Varies from pearly gray to brownish, often light edging;
	faded. May be growing in October	After molt: Similar to adult male	After molt: Similar to adult female	rarely frayed or faded
Middle and lesser	Broadly rounded; solid gray to brown; no edging	Slightly triangular to trapezoidal usually brown	; often frayed or faded;	Broadly rounded; brown; usually with light brown
coverts		May have fine edging or no edging	Edging varies from conspicuous to absent	edging; sometimes no edging
Primary coverts	No edging	Inner web of four most distal have light edging or no edging	Inner web of four most distal without edging to conspicuous edging	Inner web of four most distal with light edging or no edging



Figure 3. Adult male mallard



Figure 4. Adult female mallard with edged coverts



Figure 5. Adult female mallard with unedged coverts



Figure 6. Immature male mallard with immature tertials



Figure 7. Immature male mallard with edged coverts



Figure 8. Immature female mallard with edged coverts



Figure 9. Immature female mallard with unedged coverts

# **AMERICAN BLACK DUCK**

### Age Determination

Because wings of the sexes are similar, it is easier to determine the age of black ducks before attempting to identify their sex. Tertials small, narrow, and frayed and/or faded near their tips are remnants of immature plumage. Adult tertials are longer and wider and are not frayed or faded. Tertial coverts of the immature plumage tend to be narrow, somewhat trapezoidal, and frequently frayed and/or faded. Those of adults are wide, broadly rounded, and rarely frayed or faded. During their first fall and winter, a substantial fraction of the immatures may replace both their immature tertials and tertial coverts with adult-type feathers. Thus, it is important to look closely at the middle coverts immediately anterior to the tertial coverts for indications of the trapezoidal shape, duller color, and wear that indicate immaturity. Primary coverts of many immatures have light edging on their inner webs. This type of edging does not occur on adults.

### Sex Determination of Adults

Adult male tertials are more than 90 mm. long from the edge of the longest tertial covert to the tertial tip, and acutely pointed with some pearly color on the outer webs. Tertial coverts have broad edging which is pale brown. Middle and lesser coverts are broadly rounded and unfrayed. The notch-length of 94 percent of the adult male known-age specimens was greater than 281 mm.

Adult female tertials are less than 90 mm. from the edge of the longest tertial covert to the tertial tip, and they are rather bluntly pointed. Pearly color generally does not occur on the outer webs. Tertial coverts have broad edging which is pale brown. Middle and lesser coverts are broadly rounded and unfrayed. The notch length of 94% of adult females was less than 281 mm.

Immature tertials less than 88 mm. from the longest covert to the tertial tip are from females and longer tertials are from males.

Wing Character	Male		Female		
	Adult	Immature	Immature	Adult	
pointed; u gray-brow edging to	Broad; tips often acutely Small; narrow; often frayed or faded pointed; usually pearly		Small; narrow; often frayed or faded		
	gray-brown colored; no edging to narrow light edging; not frayed or faded	After molt: Similar to adult male	After molt: Similar to adult female	<ul> <li>colored; usually wide to narrow light edging; not frayed or faded</li> </ul>	
Greater tertial coverts Broad; often light edging; tips are smoothly arced; no frayed or faded	tips are smoothly arced; not	Often somewhat narrow and trapezoidal; may be frayed or faded		Broadly rounded; usually more light edging than males; tips are a smoothly	
		After molt: Similar to adult male	After molt: Similar to adult female	rounded arc; not frayed or faded	
Middle and lesser secondary coverts	Tips form smoothly rounded arcs; may have light edging or no edging	Slightly triangular to trapezoidal; often somewhat frayed or faded; may have edging or no edging; tendency toward edging only on tips		Tips form smoothly rounded arcs; may have light edging or no edging	
Greater primary coverts	Four most distal do not have light edging on inner webs	Four most distal often (but not always) have light edging on inner webs		Four most distal do not have light edging on inner webs	
Notch-length	94% > 281 mm.	93% > 273 mm.	94% < 273 mm.	94% < 281 mm.	



Figure 10. Adult male black duck



Figure 11. Adult female black duck



Figure 12. Immature male black duck



Figure 13. Immature female black duck

# MOTTLED DUCK

Because mottled ducks are southern nesters, most immatures have replaced both tertials and greater tertial coverts at the time hunting occurs. Careful scrutiny, however, will usually reveal one or more faded coverts in this area. These are remnants of the immature plumage. Sexual identification is difficult. Wings of males are generally longer than those of females, but there is considerable overlap. Birds with three or more non-iridescent secondaries are virtually all females, but birds with only one or two non-iridescent secondaries may be of either sex. The greater tertial coverts of females tend to more heavy edging than those of males, but the two types grade together.

Wing Character	Male		Female	
	Adult	Immature	Immature	Adult
Tertials	Usually acutely pointed; covert to tertial tip often > 90 mm.; lack internal markings	Similar to adult males, lack internal markings	Similar to adult females; internal markings often present	Often bluntly pointed, internal markings often present
Greater tertial coverts	Broadly rounded; edging varies from broad to narrow	Usually similar to those of adult males; often one or more narrow and frayed or faded	Usually similar to those of adult females; sometimes one or more narrow and frayed or faded	Broadly rounded with heavy tan edging
Secondaries	Normally, only one or two are not at least partly iridescent	Normally, only one or two are not at least partly iridescent	Approximately 80% of the wings have at least 3 non-iridescent feathers	Approximately 75% of the wings have at least 3 non-iridescent feathers
Notch-length	81% > 255 mm.	84% > 251 mm.	81% < 250 mm.	86% < 254 mm.



Figure 14. Adult male mottled duck



Figure 15. Adult female mottled duck



Figure 16. Immature male mottled duck



Figure 17. Immature female mottled duck

# GADWALL

## Sex Determination of Adults

Greater, middle, and some lesser coverts of adult males are mostly either black or cinnamon. On adult females, black and cinnamon feathers are much restricted to the posterior three or four rows of coverts. Tertials of adult males are long, acutely pointed, silver-gray without edging or tipping. Those of adult females are much shorter, more bluntly pointed, and silver-brown with cream colored tips. Greater tertial coverts of adult males are part black and part gray, rarely with traces of white tipping. Those of adult females are similar but usually well tipped with white. Marginal coverts of adult males are without edging but have arcs of narrow vermiculation. On adult females, these feathers are similar to the lesser coverts and often have edging but may be either plain or with wide internal bars or arcs. Post humerals of adult females usually have cream edging at their tips. Those of other ages and sexes do not have this edging.

### Sex Determination of Immatures

Tertials of both sexes are short, bluntly pointed, and often frayed at their tips. They are quite similar to those of adult females. In late fall, they may be replaced by sexually dimorphic adult-type tertials. Greater tertial coverts of both sexes usually appear part black and part gray and are tipped with cream. They are narrower and more pointed than those of adults. Greater, middle, and some lesser coverts of immature males have some black and/or cinnamon in three or more rows. Immature females usually have little or no cinnamon color and black is often restricted to two rows of coverts. Some males show arcs of narrow vermiculation. Both sexes may show pale barring, which is usually wider on females. Notch-length measurements are useful to identify immatures by sex, as long as the shafts of the primary feathers have hardened. In 90 percent of the specimens measured, immature male notch-lengths were equal to or greater than 255 mm., while those of immature females were less than 255 mm.

Wing	Male		Female	
Character	Adult	Immature	Immature	Adult
Scapulars	Vermiculated or barred or both		Barred	
Tertials	Long, acutely pointed; silver-gray; without edging;	Small: brownish; bluntly pointed; usually frayed and faded near tips; often pale-tipped		Shorter; bluntly pointed; gray-brown with
	tips not frayed or faded	After molt: Similar to adult male	After molt: Similar to adult female	cream-colored tips which are not frayed or faded
Greater, middle, and lesser secondary coverts	Cinnamon color present on half the wing; black on three or more rows (if covert bases are considered)	Cinnamon color in one or more rows; some black in three rows; brown coverts narrowly edged with dirty white and with fine central (often arc-shaped) markings	Cinnamon color absent or on covert edges only; black usually on two rows only; brown coverts well edged with dirty white and with coarse central markings	Cinnamon color usually present; black in two or more rows; brown coverts usually well edged and with coarse internal variable markings
Greater tertial coverts	Bluntly pointed; outer webs black; inner webs gray, rarely with traces of white	Somewhat pointed; outer webs black; inner webs brown; often frayed and faded at tips		Broadly rounded; usually with white tipping; outer webs black or brown; inner
	tipping; not frayed or faded	After molt: Similar to adult male	After molt: Similar to adult female	webs black of blown, inner webs brown; not frayed or faded
Marginal coverts	Usually with arc-shaped vermiculation	Often arc-shaped vermiculations; otherwise without brown pattern	Brown without pattern	Brown without pattern
Post humerals	Broad, rounded, tips without edging	Narrow; pointed; tips without e	dging	Broad rounded tips, usually light edging
Notch-length	95% > 262 mm.	90% > 265 mm.	90% < 255 mm.	92% < 262 mm.



Figure 18. Adult male gadwall



Figure 19. Adult female gadwall



Figure 20. Immature male gadwall



Figure 21. Immature female gadwall

# AMERICAN WIGEON

Adult males have a large white upperwing patch, long acutely pointed tertials with black outerwebs, and gray greater tertial coverts that are somewhat pointed and narrowly white-edged.

Adult females have a sharply defined white edging on both greater and middle tertial coverts. Usually the sharp white edging on the middle and lesser coverts is sufficient to identify adult females, however, a few are so lightly colored as to resemble immature males. A careful check of tertials and greater tertial coverts will serve to identify them.

Immature males usually have small, brownish tertials and tertial coverts, but by November these are often replaced with adult male-type feathers. The middle and lesser coverts are gray-brown and indistinctly edged with a lighter gray.

Immature females have small, brownish tertials and tertial coverts similar to those of immature males. By the middle of the fall hunting season these may be replaced with adult female-type feathers. The middle and lesser coverts are brownish with well-defined pale tan edges. Often the greater secondary coverts lack most of the black tipping common to wings of other ages and sexes and their outer webs are brownish gray to gray-white.

Separation of American wigeon wings from Eurasian wigeon wings can be accomplished using the following procedures:

### American wigeon

- Axillars (if present) entirely white or flecked only at their tips.
- Underwing middle coverts all or nearly all white. Scapulars of males (if present) are heavily vermiculated with reddish brown.

### Eurasian wigeon

- Axillars (if present) heavily flecked with gray over their entire length.
- Underwing middle coverts heavily flecked with gray.
- Scapulars of males (if present) are heavily vermiculated with black and white.

Wing	Male		Female	
Character	Adult	Immature	Immature	Adult
Scapulars	Vermiculated or barred or both		Barred	
Underwing	Coverts gray, heavily flecked w	vith white	Coverts brownish; heavily edg	ged with white to gray
		Occasionally as in females	1	
Middle and lesser coverts	Entirely white except few over tertials that are gray	Many white to gray-white; others brownish with light centers and poorly defined gray-white edging	Brownish with well defined light brown edges: a few have light centers	Brown; often with light center; each covert nearly circumscribed by a sharply defined white edging
Greater tertial	Gray (including tips);	Brown with light gray-brown e	Brown with light gray-brown edging; often frayed and faded	
coverts	coverts somewhat pointed with narrow white edging	After molt: Similar to adult male	After molt: Similar to adult female	white to form a broadly rounded arc
Tertials	Long; acutely pointed outer webs shiny black with narrow often frayed, faded, or both at			Somewhat bluntly pointed: outer web brownish gray;
white edge; inner web dull gray; rachis trimmed with white	After molt: Similar to adult male	After molt: Similar to adult female	<ul> <li>rachis not trimmed with white</li> </ul>	
Greater secondary coverts	1/2 inch terminal black band; r inner web gray	/2 inch terminal black band; remainder of outer webs white; nner web gray		1/2 inch terminal black band; remainder of outer webs white



Figure 22. Underwings of Eurasian (left) and American (right) wigeons



Figure 23. Adult male American wigeon



Figure 24. Adult female American wigeon (pale type)



Figure 25. Adult female American wigeon (common type)



Figure 26. Underwings of adult male (right) and female (left) American wigeons



Figure 27. Immature male American wigeon



Figure 28. Immature female American wigeon

# **GREEN-WINGED TEAL**

If the scapulars are attached, the presence of one or more vermiculated feathers indicates that the wing is from a male. If none of the scapulars are vermiculated, the wing could be that of either a male or female.

The stripe on the most distal tertial is the most useful indicator of sex. On the wings of males, this stripe is black and sharply delineated from the basic feather color. On the wings of females, this stripe is black to brown, but grades into the basic feather color. The sex of approximately half of the immature birds can be identified by measurements. Wings 183 mm. or longer are from males and wings shorter than 175 mm. are from females, but sex cannot be determined from measurements between 176 mm. and 182 mm. A sample of wings from Adak Island, Alaska, green-winged teal (considered a different subspecies) averaged approximately 5 percent longer than wings collected in the lower 48 states. The number of iridescent secondaries differs between sexes. Wings having fewer than four secondaries with completely iridescent green outer webs are usually from females and wings with five or more such secondaries are usually from males. Sex cannot be determined in this manner from wings with four or four and a half iridescent secondaries.

Immature tertials are small, narrow, and rather delicate. The tips of these feathers are often badly

frayed. Adult female-type tertials have cream colored edging. Adult male-type tertials are long, without edging, or with narrow edging. The presence of adult-type tertials is not by itself an indication of age. Many green-winged teal molt tertials during the hunting season. For some of these, it is possible to split incoming pin feathers to see whether the new feather is male or female in character. For wings with molted tertials, determination of sex is not possible.

Tertial coverts that are long and narrow, showing fine, light edging, and a frayed fringe are remnants of immature plumage and positively identify the wing as being immature. The tertial stripe may be used to separate the sexes. Adult female-type tertial coverts are broadly rounded with wide edging that is cream or brown. Adult male-type tertial coverts are a uniform gray, sometimes with a narrow buffy edging, and tapering to a blunt point. Adult-type tertial coverts are not a reliable indicator of age.

Middle coverts of adult males are smooth and without edging. Middle coverts of immatures are rough and may show gray-appearing wear at their edges. Immatures may also possess light edging which is more pronounced on females, but may also be present on males. Broad, rounded middle coverts with wide edging are found only on adult females. Traces of immature plumage usually remain most obvious immediately anterior to the tertial coverts.

Wing	Male	Female			
Character	Adult	Immature	Immature	Adult	
Scapulars	Vermiculated or barred or both		Barred		
Tertials	Uniform gray; tapering to a narrow rounded tip;	Small; narrow; rather delicate usually buff edging	tips are often badly frayed;	Buff edging including rounded tips; unfrayed;	
	unfrayed; rarely have narrow light edging; black longitudinal stripe sharply defined along inner edge; may be molting	Longitudinal stripe usually black and well defined	Longitudinal stripe usually brown and poorly defined along inner edge	<ul> <li>longitudinal stripe often poorly defined along inner edge; may be brown or black; stripe sometimes well</li> </ul>	
		After molt: Similar to adult male	After molt: Similar to adult female	defined; may be molting	
Greater tertial coverts	No edging; gray; may be either rounded or pointed;	Narrow with fine light edging; often faded or frayed to wispy tips		Broadly rounded; usually with wide light edging; not	
	not frayed or faded	After molt: Similar to adult male	After molt: Similar to adult female	frayed or faded	
Middle and lesser coverts	Broadly rounded; no edging; gray that matches tertial coverts	Gray with wear around edges; appear ragged; somewhat narrow and trapezoidal; late in year contrast to a variable degree with new (replaced) greater coverts		Broadly rounded; usually with wide light edging but sometimes no edging	
Primary coverts	No edging to a trace of light edging on inner web of outer four	Usually with considerable light four	it edging on inner webs of outer	No edging: or faint, light edging on inner webs of outer four	



Figure 29. Adult male green-winged teal



Figure 30. Adult female green-winged teal with unedged coverts



Figure 31. Adult female green-winged teal with edged coverts



Figure 32. Immature male green-winged teal



Figure 33. Immature female green-winged teal

# BLUE-WINGED AND CINNAMON TEALS

### Sex Determination

The speculum of males is a bright iridescent green and that of females is a dull non-iridescent green. Rarely, a female may show a trace of iridescence. The greater secondary coverts of males appear entirely white on their outer webs while those of females are heavily dark spotted and frequently appear more dark than light. A few males may show some spots in the greater coverts.

### Age Determination of Males

Tertials of adults are greenish black, rarely frayed, and,very long and pointed. They are trimmed with a very narrow tan edging. Tertials of the immature plumage have wide edging which is tan and they are much shorter and more bluntly pointed than those of adults. They are brownish and often somewhat frayed and faded at the tips. Adult-type tertials occur on immatures and are similar to those of adult males but are usually still growing in December. Adult and replaced tertial coverts of immatures are similar, i.e. a dark brownish black without edging but usually showing a blue wash. Immature-type tertial coverts are brown, usually with pronounced edging and tan and usually not washed with blue.

### Age Determination of Females

Tertials of adults are much more bluntly pointed than are the immature tertials. In addition, immature tertials frequently become somewhat frayed at their tips. Tertial coverts of adults are usually straight sided to a rounded tip, whereas those of immature birds usually narrow slightly to a rounded tip that often shows traces of fading. Well proportioned white inverted "V's" generally indicate adults.

Wing	Male		Female		
Character	Adult	Immature	Immature	Adult	
Secondaries	Indescent green speculum on I	many feathers	All feathers a dull non-iridesc	nt green	
Greater coverts	Mostly white to all white		Mostly with dark spots; sometimes predominately dark with little or no trace of white		
	Unspotted or sometimes one spot at tips	Sometimes 2 or more dark spots at tips	Pattern usually other than inverted "V's"	Tendency toward white inverted "V's"	
Tertials.	Long acute tips; greenish pointed dark brown; with light black; without edging to faded		brown edging; often frayed or	Pointed blunt tips; well edged with light brown; not	
	brown; not frayed or faded	After molt: Similar to adult male	After molt: Similar to adult female	<ul> <li>frayed or faded</li> </ul>	
coverts brown washed wi	Broadly rounded; dark brown washed with blue;	Narrow; somewhat pointed; o may be frayed or faded	ften with light brown edging;	Broadly rounded; dark brown usually with	
	usually without edging; not frayed or faded	After molt: Similar to adult male	After molt: Similar to adult female	pronounced light brown edging; not frayed or fadeo	



Figure 34. Adult male blue-winged teal



Figure 35. Adult female blue-winged teal



Figure 36. Immature male blue-winged teal



Figure 37. Immature female blue-winged teal

# NORTHERN SHOVELER

The presence of white primary shafts separates shovelers from all other North American ducks. All birds having specula that are more than half gray or dull non-iridescent green are females. All males and a few adult females have iridescent green on more than half of their secondaries.

Most females show cream edging on the lesser and middle coverts. This often covers all these feathers, particularly on adult females. Immature males may show a few cream colored edges on feathers near the alula.

The tertials of immature males are brownish and much frayed, while those of adults and first winter immatures are greenish black and much longer. The tertial coverts of the immature male are brownish black and often show a frayed fringe. Adult tertial coverts are blackish, often washed with blue. Both immature tertials and immature tertial coverts are usually present during October.

Immature males generally have small dusky spots on their greater coverts, while adults do not.

The immature tertials of females are similar to those of immature males. The tertials of adult females are wider, not frayed, and more heavily washed with white at the tips.

Wing	Male		Female	
Character	Adult	Immature	Immature	Adult
Tertials Acutely pointed; dark, shiny; greenish black; many with white on inner webs			k brown tips; often frayed or th white	Bluntly pointed; wide; white edging on outer webs; not
	After molt: Similar to adult male	After molt: Similar to adult female		
Greater tertial	Smoothly rounded; dark	Brown; often much frayed; wit	h trace of light edging	Brown; white edging forms
coverts	brown to shiny black; unfrayed	After molt: Similar to adult male	After molt: Similar to adult female	smoothly rounded arc
Secondaries	Indescent green present on all but most distal 1 or 2	Generally more than half have some indescent green	Generally less than tan here some indescent greens sometimes all are entirely dull brownish	The number with indescent green varies from one or two of more proximal to nearly all
Greater secondary coverts	White; dark bases normally covered by middle coverts	White; often with small dark spots at tip; about 1/4 - 1/2 inch of dark base normally shows	White; about 1/4 - 1/2 inch of	dark base normally shows
Middle and lesser coverts	Bright pale blue; without edging but quite pointed	Pale blue but brownish bases usually show; coverts near alula may have pale edging; generally quite pointed	Brownish blue to gray-brown, usually mast have pale edges but sometimes entirely plain, generally quite pointed	Bluish to brownish blue; usually most have pale edges and often pale centers; rounded to bluntly pointed



Figure 38. Adult male northern shoveler



Figure 39. Adult female northern shoveler



Figure 40. Immature male northern shoveler



Figure 41. Immature female northern shoveler

## NORTHERN PINTAIL

### Sex Determination

The speculum is at least partly iridescent green (rarely purple) on males and a dull non-iridescent bronze or rarely non-iridescent green on females. The underwings of most males are flecked to vermiculated; those of a few males and all females are barred. Male adult and first winter tertials are long and gray and the innermost has a wide marginal black stripe. The tertials of females are shorter and more brownish and lack the black stripe. Immature tertials of both sexes are similar and somewhat like those of adult females. Vermiculated scapulars are found only on males, but unvermiculated scapulars may be present on both males and females.

Tertials and scapulars are useful for identifying some males, but not for separating the sexes in all cases.

### Age Determination of Males

The most useful character for separating the ages is the condition of the middle coverts. These have light edging on immatures and often appear narrow, and frayed. Some of these feathers persist throughout the hunting season. On adult males, these feathers are not frayed and generally plain. About one wing in 20 shows faint light edging, but the general aspect of these is such that they can readily be identified as adults.

The tertial coverts of the immature plumage have conspicuous edging which is a light yellowish brown. Birds with such wings are immature males. Tertial coverts of the adult-type lack edging and are found on both adult and immature wings. Tertials that lack the black edging are immature. It seems likely that wings with new tertials growing after November are immatures.

### Age Determination of Females

The middle coverts of the immature plumage are rather narrow and somewhat trapezoidal. Any barring of these feathers is largely made up of triangular patches at the feather edge. The middle coverts of adults are broad and rounded and any barring is made up of variable shaped patches recessed from the feather's edge.

The tertial coverts of the immature plumage are very frayed, often poorly edged and individual feathers are often long and narrow. The tertial coverts of adult-type plumage are not very frayed, are well rounded, and have conspicuous edging.

Wing Character	Male		Female	
	Adult	Immature	Immature	Adult
Scapulars	Vermiculated or barred or both		Barred	
Underwing	Gray; heavily flecked with whit	íe	Alternate brown and white bars	
Speculum	Indescent green	1960 - F <sup>ran</sup> 1969	Non-iridescent; bronze or (rarely) green	
Tertials	Acutely pointed; brownish gray; without edging; black longitudinal stripe surrounding rachis	Brown; most distal with broad black stripe; others with pale stripe near rachis; often frayed	Brown with pale longitudinal stripe near rachis; well edged with pale color; often frayed	Bluntly pointed; dark brown; heavily edged with light brown; outer webs with brownish longitudinal stripe;
		After molt: Similar to adult male	After molt: Similar to adult female	sometimes slightly frayed
Greater tertial coverts	Entirely gray; may be somewhat frayed; broadly rounded	Gray with pale edging; somewhat trapezoidal in shape; often trayed	Brown with pale edging; pointed; often frayed	Brown: well marked with spale edging forming a smoothly rounded arc
		After molt: Similar to adult male	After molt: Similar to adult female	
Middle and lesser coverts	Gray; without edging; sometimes heavily marked with light flecks; rounded	Gray; light brown edging at tips; sometimes lightly flecked; somewhat trapezoidal	Brown with light edging; often with paired triangular marking merging with edging; somewhat trapezoidal	Brown with light edging; often with paired internal oblong markings separated from edging; rounded

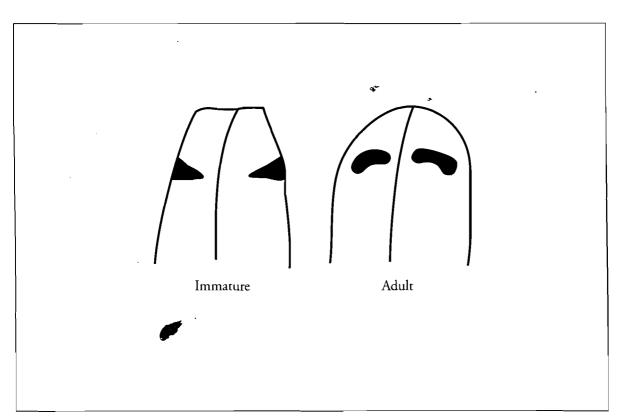


Figure 42. Common middle covert markings of female northern pintail

.



Figure 43. Adult male northern pintail



Figure 44. Adult female northern pintail



Figure 45. Underwing patterns of male (top) and female (bottom) northern pintails



Figure 46. Immature male northern pintail



Figure 47. Immature female northern pintail

## WOOD DUCK

#### Sex Determination

The white trailing edge of the secondaries on females is much wider on the outer webs than on the inner webs. On males, this white edge is approximately the same width on both webs. On females, the first secondary proximal to these whiteedged feathers is washed with black on the outer web. Males have no black on this feather.

### Age Determination of Males

Immature tertials are pale bronze with pointed, usually frayed, tips. Immature tertial coverts are narrow and yellow-green. Most immatures replace both tertials and tertial coverts with dark blue adult-type feathers by late October. As the immature middle and lesser coverts are replaced by the adult-type plumage, the presence of a few dark blue feathers among the duller coverts indicates immaturity. Usually, the dark blue does not extend onto the third row of coverts and is much restricted to the area anterior to the proximal half of the secondaries. Generally, coverts of adults are somewhat wider and tend to lie more smoothly on the wing and the dark blue usually extends on to the third row of coverts and extends farther distally than on wings of immatures.

### Age Determination of Females

Immature tertials are pale bronze with pointed, usually frayed, tips. Immature tertial coverts are narrow and yellow-green. Most immatures replace both tertials and tertial coverts with purplish red adult-type feathers by late October. Usually, the blue iridescence is confined to two rows of coverts and is restricted to the proximal half of the immature wing. Adult coverts are somewhat wider and tend to lie more smoothly on the wing. Dark blue usually extends onto the third row of coverts and extends farther distally than on the immature coverts.

### Note:

By mid-fall, some immature wood ducks hatched in the southern United States appear to have replaced all of their immature upper-wing coverts. Their wings cannot be distinguished from those of adults.

Wing Character	Male		Female	
	Adult	Immature	Immature	Adult
Secondaries	Dull indescent blue; tip edged with approximately the same amount of white on both inner and outer webs		Dull indescent blue, tip edged with white much more widely on outer webs than on inner webs, usually forming a "tear drop"	
Tertials	Same length as secondaries; most distal purple on outer web to feather edge		Same length as secondaries; most distal purple or yellowish on outer web but margined with dull blackish	
	Others: Dark iridescent blue-black; second most distal white-edged at its tip	Others: Bronze-colored pointed with frayed tips		Others: Bronze-colored with
		After molt: Similar to adult male	After molt: Similar to adult female	rounded tips
Greater tertial	Broadly rounded; dark blue	Small narrow yellowish to green; often very frayed		Longer than other greater
coverts.		After molt: Similar to adult male but usually darker than surrounding coverts	After molt: Similar to adult female	<ul> <li>coverts; purple and yellowish with dark square ends</li> </ul>
Other upperwing coverts	Greater and middle coverts same color as tertial coverts; bluish color extends anteriorly over three or more rows of coverts	Greater coverts and middle coverts paler than blue tertial coverts; bluish color often confined to two rows of coverts nearest secondaries	Greater coverts often iridescent only on outer webs; blue usually confined to two rows of coverts anterior to secondaries	Greater coverts usually iridescent on both webs; blue extends anteriorly over three or more rows of coverts

39

2



Figure 48. Adult male wood duck



Figure 49. Adult female wood duck



Figure 50. Immature male wood duck



Figure 51. Immature female wood duck

# HARLEQUIN DUCK

Wing Character	Male		Female	
	Adult	Immature	Immature	Adult
Tertials	Distal three are mostly white on their outerwebs and their tips are not frayed	Distal three are dark brown; paler near their shafts; usually frayed at their ups; sometimes an adult-type replacement permits sex identification		Dark gray; blunt and their tips are not frayed
Secondaries	Very dark iridescent blue	Dark brown; often appear ragged		Black, shading to gray; tips smoothly rounded and not frayed
Greater coverts	Two or three have large white spots; all are dark blue	Dark brown; often slightly faded; may appear ragged		Black, shading to dark gray; tips smoothly rounded and not frayed
Middle and lesser coverts	Most are dark blue; usually three have white spots	Dark brown; tips are usually	ragged	Black-tipped; shading to dark gray on bases of coverts

-



Figure 52. Adult male harlequin duck



Figure 53. Adult female harlequin duck



Figure 54. Immature harlequin duck

## **S**TELLER'S EIDER

Wing Character	Male		Female	Female	
	Adult	Immature	Immature	Adult	
Tertials	Sharply curved, outer webs bright blue, inner webs all or part white	Very slightly curved, tips often frayed and faded, inner web varies from dark brown to barely discernable blue		Sharply curved, outerweb bright blue, inner web gray, shading to white at tips	
Greater tertial coverts	Entirely white on adults, but with some black tipping on sub-adults	Very dark brown with bluntly pointed tips that are usually frayed and slightly faded		Very dark brown with bluntly rounded not frayed tips	
Greater secondary coverts	Entirely white on adults, but some black tipping on sub-adults	Brown with a white tip that is 1/4 inch wide or less and may be reduced to a trace		Brown with a 1/2 inch wide white tip	
Secondaries	Outer webs bright blue; trailing edge a 1/2 inch wide white band	Outer webs dark brown usually with a faint bluish cast; trailing edge a 1/4 inch wide white band		Outer webs bright blue; trailing edge a 1/2 inch wide white band	



Figure 55. Adult male Steller's eider



Figure 56. Adult female Steller's eider



Figure 57. Immature Steller's eider

## SEPARATION OF REDHEAD AND CANVASBACK

Adult male canvasbacks have much more white on the upper surface of their wings than any other age-sex category of redhead or canvasback. All other canvasbacks have much darker secondaries than those of all redheads. Thus, the contrast between secondary coverts and secondaries is greater on wings of redheads of all age and sex groups than it is on the wings of adult female or immature canvasbacks of either sex.

## Redhead

Immature greater coverts are narrower, squared, often frayed to a point over the tertials with an indistinct pale tip over the secondaries. During the hunting season, immature birds occasionally replace both their immature tertials and greater tertial coverts with adult-type feathers. For a given sex, these new feathers are indistinguishable from those of adults but differ markedly from other immature greater and middle coverts which are retained. With practice, redheads can be aged primarily by the appearance of their tertial coverts. Several combinations are possible: 1) immature-type tertial coverts always indicate an immature bird but sex is best determined from other coverts; 2) adult male or adult female-type coverts similar to the surrounding coverts indicate an adult of that sex; 3) adult male or adult female-type tertial coverts that differ from the surrounding immature-type coverts indicate the sex of some immature birds.

Wing Character	Male		Female	
	Adult	Immature	Immature	Adult
Tertials	Usually taper to a rounded point; some well vermiculated	Usually frayed to a sharp, ragged point; without flecking or vermiculation		Usually taper to a rounded point, without flecking or
		After molt: Similar to adult male	After molt: Similar to adult female	
Greater tertial	Broad, smoothly rounded	Appear narrow, and usually have ragged pointed tips		Broad, smoothly rounded
coverts	and flecked or vermiculated	After molt: Similar to adult male	After molt: Similar to adult female	without flecking or vermiculation
Middle and lesser coverts	Broadly rounded; may vary from entirely vermiculated to lightly flecked	Often narrow somewhat toward tips; tips often appear notched		Broadly rounded and entirely plain to faintly flecked near
		Flecking may vary from conspicuous to barely discernable	Entirely plain	— their tips



Figure 58. Adult male redhead



Figure 59. Adult female redhead



Figure 60. Immature male redhead



Figure 61. Immature female redhead

### CANVASBACK

Age and sex determination is probably easier for canvasbacks than for any other species. All upper wing coverts and tertials on adult males are so heavily flecked and/or vermiculated as to cause the entire wing to appear white. Wings of other canvasbacks vary from gray-brown to heavily frosted gray. During the hunting season, a high fraction of immatures replace both immature tertials and tertial coverts with adult-type feathers which differ markedly from the remaining immature coverts. These form several combinations with other coverts: 1) immature male or immature female tertial coverts always indicate immatures, 2) adult male or adult female tertial coverts but all remaining coverts immature male or female also indicate immatures, 3) entire upper wing covered by adult male or adult female-type feathers indicate adults.

Wing Character	Male		Female	
	Aduit	Immature	Immature	Adult
Tertials	Tips usually rounded; overall appearance white due to heavy vermiculation over entire length of feathers	Tips usually frayed to a point; overall appearance gray		Tips usually rounded; overall
		Lightly vermiculated to heavily flecked with white	Plain to faintly flecked with white near tips	appearance gray, flecked with white near tips
		After molt: Similar to adult male and much whiter than other wing feathers	After molt: Similar to adult female	
Greater tertial	Broadly rounded, not frayed and so heavily vermiculated as to appear white	Narrower, and often frayed to a point		Broadly rounded, not frayed
coverts		Vary from heavy to light evenly distributed flecking	Vary from barely discernable flecking to unflecked	<ul> <li>and heavily flecked with white near tips of individual coverts</li> </ul>
		After molt: Similar to adult male and much whiter than other wing feathers	After molt: Similar to adult female	
Middle and lesser	Overall appearance white; heavily vermiculated;	Tend to narrow toward tip giving them a slightly trapezoidal shape		Overall appearance heavily frosted gray, well flecked
secondary coverts		Heavily flecked to lightly vermiculated; overall appearance heavily frosted gray	Plain to lightly flecked; overall appearance gray to brownish gray	<ul> <li>with flecking generally concentrated near ends of individual coverts; broadly rounded shape</li> </ul>



Figure 62. Adult male canvasback



Figure 63. Adult female canvasback



Figure 64. Immature male canvasback



Figure 65. Immature female canvasback

## SEPARATION OF GREATER AND LESSER SCAUPS


A white wing stripe normally extends onto the primaries on greater scaup but is confined to the secondaries on lesser scaup. There are exceptions. The stripes may not conform on a few male lesser scaup with unusually white wings or female greater scaup with unusually dark wings.

Approximately 94 percent of scaup wings can be correctly assigned to species using wing length, provided the age-sex class of each wing is known. The following points will identify greater scaup in each age class: adult males > 213 mm., adult females > 206 mm., immature males > 209 mm and immature females > 203 mm. Wings in each age class that are shorter than these measurements are, in most cases, lesser scaup.

Because the two species are similar, the following discussion pertains to both. Scaup differ from most other species of the same genus in that they rarely molt tertial coverts during the hunting season (October-January). Other characteristics useful for age-sex identification do not vary greatly, and once a person has learned to recognize them, wings of scaup are relatively easy to classify. Although characteristics that separate ages and sexes are similar for both species, they are not identical, and each is presented in a separate table.

Wing Character Scapulars	Male		Female		
	Adult	Immature	Immature	Adult	
	Heavily vermiculated; appear more white than dark	Lightly vermiculated and/or flecked with white; appear more dark than white			
		After molt: Similar to adult male	After molt: No obvious change		
Tertials	Black, some flecked with white near tips, tips pointed and often drooping	Black, usually without flecking; tips pointed, usually frayed and faded	Dark brown, without flecking; tips pointed, usually frayed and faded	Black to very dark brown; without white flecking	
Greater tertial coverts	Black, without flecking to very lightly flecked with white near tips; broadly rounded	Black to dark brown, without flecking; harrow toward tips	Dark brown, without flecking: narrow toward tips	Black to very dark brown without white flecking; broadly rounded	
Middle and lesser coverts	Black; all are well vermiculated with white	Black to dark brown with large white flecks to small vermiculations recessed 1/8" from coverts' edge; often ragged and notched at tip	Black to dark brown, without white flecks; often ragged and notched at tip	Black to dark brown, plain or with very small white flecks concentrated near coverts' edge; broadly rounded at tip	

## **GREATER SCAUP**





Immature male

Adult female

Figure 66. Usual patterns of flecking on scaup middle coverts



Figure 67. Adult male greater scaup



Figure 68. Adult female greater scaup



Figure 69. Immature male greater scaup



Figure 70. Immature female greater scaup

## LESSER SCAUP

Wing Character Scapulars	Male		Female		
	Adult	Immature	Immature	Adult	
	Heavily vermiculated; appear more white than black	Lightly vermiculated or flecked with white; appear more dark than white			
		After molt: Similar to adult male	After molt: No obvious change		
Tertials	Black, flecked to vermiculated with white; tips pointed and often drooping	Black, barely flecked to well vermiculated with white; tips usually frayed to sharp point	Black to very dark brown, without flecks of white; tips usually frayed to sharp point	Black to very dark brown; without flecks of white; tips usually bluntly pointed	
Greater tertial coverts	Black, flecked to well vermiculated with white; broadly rounded	Black, usually without white flecking, rarely flecked to vermiculated; narrow toward frayed tips	Black, without white flecking; narrow toward frayed tips	Black without white flecks; broadly rounded	
Middle and lesser coverts	Black; all are well vermiculated with white	Black with large white flecks to small vermiculations recessed 1/8" from coverts' edge; often ragged and notched at tip	Black without white flecks; often ragged and notched at tip	Tips broadly rounded and smooth; coverts black with small white flecks concentrated at tips or plain	



Figure 71. Adult male lesser scaup



Figure 72. Adult female lesser scaup



Figure 73. Immature male lesser scaup



Figure 74. Immature female lesser scaup

## **RING-NECKED DUCK**

#### Age Determination

Ring-necked duck wings should be examined under ideal lighting, preferably daylight rather than artificial light. A high fraction of immatures replace tertial coverts during the hunting season with shiny black feathers that differ slightly from the very dark brown of the other wing coverts. It may be necessary to tilt a wing back and forth to see this difference. If no difference is apparent and all tertial coverts are broadly rounded, the wing is from an adult. If, however, the tertial coverts tend to narrow toward their tips and/or appear frayed and/or notched, the wing is from an immature. Many of the middle and lesser coverts of immatures may also show notches.

#### Sex Determination

The sexes of approximately half of each age group can be identified from wing measurements provided all primary quills have hardened. Adults with a notch-length of 196 mm. or more are males and those with a notch-length of 188 mm. or less are females. Immatures with wings 194 mm. or longer are males while those with wings 184 mm. or shorter are females. There are a few exceptions to these measurements. There is too much overlap to permit accurate sex determination of adults with wings 189-195 mm. long or immatures with wings 185-193 mm. long using measurements alone.

Adult male tertials are shiny, greenish black and bluntly pointed. The tertials of adult females are similar but slightly less shiny, greenish brown and broadly rounded. Males are usually flecked (often faintly) on the underwing over the radius and ulna. Females are rarely flecked in this area. All of these differences are slight and accurate sex determination is quite difficult. Because some immature males resemble immature females, sex determination of immatures is not completely reliable.

Wing Character	Male		Female	
	Adult	Immature	Immature	Aduit
Tertials	Dark blackish, often with faint greenish cast; droop to rounded tip	Blackish to dark brown, usually frayed to a ragged point; straight		Blackish brown, often with faint cinnamon cast; droop
		After molt: Similar to adult male	After molt: Similar to adult female	slightly to rounded tip
	Broadly rounded, dark blackish	Dark brown to blackish; usually narrow slightly to ragged tips		Broadly rounded, dark
		After molt: Similar to adult male	After molt: Similar to adult female	brown
Middle and lesser coverts	Broadly rounded, dark gray-black	Narrow slightly toward tips which are often ragged and may be slightly notched; slightly browner than adults		Broadly rounded, dark brownish
Underwing	White flecking present on small coverts near leading edge of wing most pronounced near body		Small coverts near leading edge brownish, with white edgir rarely with trace of white flecking	
Notch-length	88% > 193 mm.	88% > 189 mm.	- 86% < 189 mm.	88% < 192 mm.



Figure 75. Adult male ring-necked duck



Figure 76. Adult female ring-necked duck



Figure 77. Immature male ring-necked duck



Figure 78. Immature female ring-necked duck

### SEPARATION OF COMMON AND BARROW'S GOLDENEYES

#### **Species Identification**

The black bases of most greater secondary coverts on Barrow's goldeneyes extend over more than half of each feather and are visible on a normally spread wing. On common goldeneyes, these black bases cover less than half of each feather and are normally hidden (Figure 79). Usually the outer vanes of less than 7 secondaries are white on Barrow's goldeneyes, but on common goldeneyes outer vanes of 7 or more secondaries are white.

#### Age and Sex Identification

Adult males of each species are sufficiently distinctive to be easily identified. Adult females of both species have a broad black band across the tips of the greater secondary coverts. Immatures of both species have greater secondary coverts with white or variably spotted tips (not banded) that are often slightly frayed. The sexes of immatures appear similar, but 95% may be identified on the basis of wing length.

### COMMON GOLDENEYE

Wing Character	Male		Female	Female	
	Adult	Immature	Immature	Adult	
Middle and lesser coverts	Entirely white over all but the most proximal secondaries	A variable mixture of gray or gray-white and black over the secondaries		Many feathers entirely white; others only white tipped	
Greater secondary coverts	Entirely white	White, with or without traces of black at their tips which are often slightly frayed		White with a wide black band across their tips	
Notch-length	94% > 218 mm.	97% > 210 mm. 98% < 210 mm.		98% < 218 mm.	
Greater tertial coverts	Black, tips rounded and not frayed	Black, somewhat pointed, often both frayed and faded at tips		Black; tips rounded and often showing traces of gray	
Tertials	Shiny black; not frayed or faded	Dull black; tips usually faded to gray		Shiny black; not frayed or faded	

#### BARROW'S

COMMON



ADULT MALE

111

**IMMATURE MALE** 

**IMMATURE FEMALE** 

ADULT FEMALE

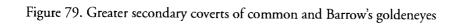




Figure 80. Adult male common goldeneye



Figure 81. Adult female common goldeneye



Figure 82. Immature male common goldeneye



Figure 83. Immature female common goldeneye

# BARROW'S GOLDENEYE

Wing Character	Male		Female	Female	
	Adult	Immature	Immature	Adult	
Middle and lesser coverts	White over white secondaries; more distal often with dark centers	Black with gray-white tips over secondaries		Black with white tips to mostly white over secondaries	
Greater secondary coverts	White on distal half; sometimes with black tipping; bases form a broad black band	White, sometimes with a trace of black at tips; black bases show as a narrow band		es White with a wide black band across tips; black bases show as a narrow band	
Notch-length	97% > 222 mm.	96% > 217 mm. 94% < 217 mm.		96% < 222 mm.	
Greater tertial coverts	Black with rounded tips and not frayed	Black, somewhat pointed; often both frayed and faded at tips		t tips Black; tips rounded and often showing traces of gray	
Tertials	Shiny black; not frayed or faded	Dull black; tips usually frayed and faded to gray		Shiny black; not frayed or faded	



Figure 84. Adult male Barrow's goldeneye



Figure 85. Adult female Barrow's goldeneye



Figure 86. Immature male Barrow's goldeneye



Figure 87. Immature female Barrow's goldeneye

### Separation of Bufflehead and Hooded Merganser

Although whole birds are quite easy to tell apart, detached wings of some sex and age groups appear superficially similar. There are, however, two characteristics useful for separating the two species. Hooded mergansers have black tertials with central white strips, and the white on their secondaries is restricted to the feather edges. In contrast, bufflehead tertials are solid black, and the white on their secondaries extends to the feather shafts.



Figure 88. Variation in the tertials and secondaries between the hooded merganser (left) and the bufflehead (right)

## **B**UFFLEHEAD

Wings of adult males have greater, middle, and many lesser coverts that are entirely white. Wings of adult females and immature birds of both sexes have only a few white greater coverts and no white middle or lesser coverts. Wings in the second group that are 165 mm. or longer are all from immature males and include about two-thirds of them. Wings 164 mm. or shorter include the adult females, immature females, and the remaining immature males. The easiest sequence to follow is to identify the adult females next. They have smoothly rounded greater coverts over both secondaries and tertials and their tertials often droop to rounded tips. The remaining wings are from immature birds and their greater coverts are usually frayed and somewhat pointed at their tips and their tertials appear straight with brownish fraying at their tips. Wings in this group that are 160 mm. or longer are from immature males and those that are 159 mm. or shorter are from immature females.

Wing Character Middle and lesser secondary coverts	Male		Female		
	Adult Entirely white over secondaries; cover dark bases of greater coverts	Immature	Immature Very dark brown; tips pointed and often ragged	Adult Entirety black; tips rounded; generally lie smoothly in	
		Dark brown; tips pointed and often ragged			
		Tend to lie rather haphazardly, often showing gray basal portion of feathers		TOWS	
Greater secondary coverts	Entirely white; tips smooth	Vary among individual birds; usually many white spotted; tips usually frayed	Vary among individual birds from well spotted with white to entirely black; tips usually frayed	Vary among individual birds from black with or without few white spots to white with black band at tips; tips smooth	
Notch-length	93% > 165 mm.	98% > 160 mm.	97% < 160 mm.	99% < 165 mm.	
Marginal coverts	Black with white fringe	Dark brown to black			
Greater tertial coverts	Black, rounded; usually smooth	Dark brown to black: pointed, often frayed at tips Black: rounded; usually smooth			
Tertials	Solid black and pointed				



Figure 89. Adult male bufflehead



#### Figure 90. Adult female bufflehead



Figure 91. Immature male bufflehead



Figure 92. Immature female bufflehead

## HOODED MERGANSER

#### Sex Determination of Adults

Adult males have shiny black, unfrayed tertials with longitudinal white stripes and light gray middle and lesser coverts. Adult females have shiny black tertials with longitudinal white stripes, which, while tapering (as in males), are slightly shorter and blunter. The middle coverts of females are a blackish brown to grayish.

#### Age Determination

Immatures are similar in gross aspect to adult females, but immature tertials are straight and frayed at the tip and often appear brown. The middle and greater coverts usually are frayed and brown, particularly over the tertials. These feathers are smooth and unfrayed on adults.

A few immatures can be identified as males by the presence of one or more light gray middle or lesser coverts emerging among the darker feathers; however, the sex of most immatures cannot be determined.

Wing Character	Male		Female	Female	
	Adult	Immature	Immature	Adult	
Tertials	Black; with broad longitudinal white stripes at	Dark brown: three distal with longitudinal white stripes at rachis; shafts straight; tips acutely pointed and very frayed		Black; three distal with longitudinal white stripe at	
	rachis: acutely pointed; curve distally	After molt: Similar to ac male	Jult After molt: Similar to adult female	rachis; acutely pointed; curve distally	
Tertial coverts	Black and pointed	Dark brown and pointed; often frayed and faded		Black and pointed	
Greater coverts	Broadly banded at tips with sharply defined white	Variably banded at tips with white which is often poorly defined and frequently with dark edging		Broadly banded at tips with sharply defined white	
Middle and lesser coverts	Do not cover black bases of greater coverts				
	Pale gray, broadly rounded over secondaries	Dark brown; tips often ragged and frayed		Broadly rounded; dark brown but slightly paler distally	



Figure 93. Adult male hooded merganser



Figure 94. Adult female hooded merganser



Figure 95. Immature hooded merganser

### SEPARATION OF RED-BREASTED AND COMMON MERGANSERS

The white greater secondary coverts on common mergansers hide the black bases of the secondaries and adult males normally show only one black bar, i.e., the bases of the greater secondary coverts. Females and immatures of both sexes normally show none. Adult females and a few immatures have a different type of bar due to black tips on the greater coverts rather than exposed bases of the secondaries. On red-breasted mergansers of all ages and sexes, the white greater secondary coverts do not cover the black bases of the secondaries. Thus, the wings of adult males show two black bars and the wings of adult females and immatures of both sexes show one black bar anterior to the speculum. On red-breasted mergansers, the most distal tertial is partially white on adult females and both sexes of immatures. On common mergansers of the same age and sex groups, this feather is dark gray.

Sex of approximately 97% of immature common mergansers can be determined from wing notchlength measurements provided primary growth is complete. In addition, most immature males have several more distal middle and lesser coverts that are a lighter shade of gray than the surrounding coverts. This light patch of feathers is subject to considerable variation in shade, but it does not occur on immature female wings.

Red-breasted mergansers do not show the same degree of difference in wing length between sexes as common mergansers. Among immatures, the degree of overlap is great enough to make measurements of little use for determining sex. Also, because immature males do not have pale coverts similar to those of common mergansers, their sex cannot be determined with accuracy.

### **RED-BREASTED MERGANSER**

Wing Character	Male		Female	Female	
	Adult	Immature	Immature	Adult	
Tertials	Three or four most distal mostly white with wide black margins on outer webs; two more proximal are black; all have bluntly pointed tips	Outer web of most distal is white with a wide black margin; others are dark gray with dark marginal stripes on one or more; tips are pointed and usually frayed		More distal are gray-white with wide dark marginal stripes	
Greater tertial coverts	Most are white with smoothly rounded tips	All are dark gray-black and taper to tips which are usually frayed		All are shiny black with smoothly rounded tips	
Greater	Do not completely cover dark bases of secondaries on normally spread wing				
secondary coverts	Proximal 2/3 is white to tips	Proximal 2/3 is white or gray at tips		Proximal 2/3 is white with a black band (sometimes poorly defined) at tips	
Middle and lesser secondary coverts	Do not completely cover dark bases of greater coverts on normally spread wing				
	Entirely white	Dark gray with females slightly darker than males		Very dark gray to black	



Figure 96. Adult male red-breasted merganser



Figure 97. Adult female red-breasted merganser



Figure 98. Immature red-breasted merganser

# Common Merganser

Wing Character	Male		Female		
	Adult	Immature	Immature	Adult	
Tertials	Three or four most distal mostly white with narrow black margins on outer webs; others black; all are acutely pointed	All are dark gray with pointed tips that are usually frayed and faded		All are dark gray and bluntly pointed.	
Greater tertial coverts	Most are white with smoothly rounded tips	All are dark gray; taper toward frayed	All dark gray; tips smoothly rounded		
Greater	Cover the dark bases of the secondaries on normally spread wing				
secondary coverts	Proximal 2/3 is white to tips	Proximal 2/3 is white on outer gray at tips	webs with traces of black or	Proximal 2/3 is white with black bands at tips	
Middle and lesser	Do not completely cover dark bases of greater coverts on normally spread wing				
secondary coverts	Entirely white over secondaries	Gray; but more distal coverts Gray; slightly darker than on more often form a pale area		nales; never have a pale area	
Notch-length	99% > 260 mm.	97% > 254 mm.	97% < 254 mm.	·99% < 260 mm.	



Figure 99. Adult male common merganser



Figure 100. Adult female common merganser



Figure 101. Immature male common merganser



Figure 102. Immature female common merganser

### SEPARATION OF OLDSQUAW, BLACK SCOTER, AND SURF SCOTER

#### **Two Most Distal Primaries:**

- (a) 10th primary shorter than 9th primary and either black and attenuated, or gray-black and tapering but much narrower than 9th primary.....Black scoter
- (b) 9th primary is the longest, outerweb of this feather narrows near tip ......Oldsquaw
- (c) 10th primary longest, all primaries are uniformly tapering ......Surf scoter

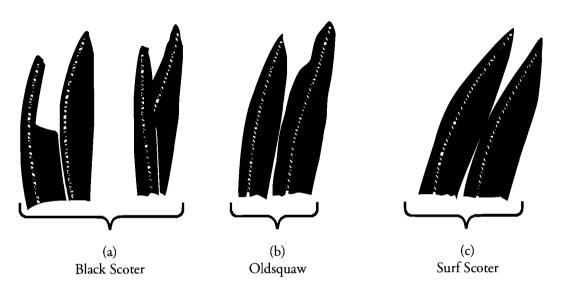


Figure 103. Variation in the outer two primaries among three species

# OLDSQUAW

The underwing of all oldsquaws is a uniform patterned dark brown to black. On adult males, the innermost tertials are solid black, and the outer tertials and adjacent secondaries show traces of rust. The remainder of the wing is an unpatterned black. On adult females, the tertials and adjacent secondaries are a dark rufus brown that has a tan edging. Tertial coverts, middle coverts, and most lesser coverts are dark brown to black heavily washed with tan. The upper wing of both sexes of immatures is uniformly dark brown, often with a faint trace of rust on the secondaries and tertials. Immatures can be recognized by the frayed and faded tips of their tertials and tertial coverts.

Wing	Male		Female	
Character	Adult	Immature	Immature	Adult
Tertials	Acutely pointed, black, most show trace of rust	Dark gray-brown; usually sh	ow trace of rust	Dark brown with trace of rust; usually tan edging
Greater tertial coverts	Entirely black	Dark brown, usually frayed a	and faded at tips	Dark brown; tips washed with tan
Greater secondary coverts	Entirely black	Dark brown; frayed and fade		Dark brown; tips washed with tan
Middle and lesser coverts	Entirely black	Entirely dark brown		Dark brown; heavily washed with tan
Secondaries	Dark rusty brown	Brown with traces of rust		Brown to rusty brown



Figure 104. Adult male oldsquaw



Figure 105. Adult female oldsquaw



Figure 106. Immature oldsquaw

## **BLACK SCOTER**

The underwing of all ages and sexes is completely dark and unpatterned. Adult male wings are easily identified by the extremely attenuated outermost primary and the completely black upperwing. Adult female wings are dark brown. Their tertials normally have bluntly rounded unfrayed tips. Greater coverts are broadly rounded and unfrayed, often with poorly defined white areas near their tips. Wings of immatures of both sexes are a deep brown. Tertials are relatively short with frayed tips. Greater coverts are frayed and faded at their tips. Immature wings are about the same color as those of adult females. Although male wings are slightly larger than those of females, there is much overlap.

Wing	Male		Female	Female	
Character	Adult	Immature	Immature	Adult	
Outermost primary	Deeply attenuated for 55-60 mm, from the tip; shorter than adjacent primary	Not attenuated but no	ticeably narrower and shorter than th	e next primary	
Tertials	Shiny black and acutely pointed; approximately 30 mm. longer than most secondaries	Dark brown and shar	oly pointed; often faded at their tips	Very dark brown and bluntly pointed; approximately 20 mm. longer than most secondaries	
Tertial coverts	Shiny black with rounded tips	Dark brown; narrow s usually slightly frayed	lightly toward their tips which are and faded	Dark brown; with rounded tips	
Greater, middle, and lesser coverts	Shiny black with rounded tips	Dark brown; greater o appear rough	overts often slightly faded near tips;	Dark brown; may be faded at their tips	



Figure 107. Adult male black scoter



Figure 108. Adult female black scoter



Figure 109. Immature black scoter

### SURF SCOTER

All surf scoter wings are dark and unpatterned on both upper and under surfaces. Only adult males are black. Wings of all other sex-age categories are dark brown. Among these, adult females can be identified by their broadly rounded tertials and greater coverts over both secondaries and tertials. On immature birds, tertials are pointed and usually frayed and faded at their tips, and greater coverts over both secondaries and tertials are quite narrow and have frayed and faded tips.

Wing	Male		Female	Female	
Character	Adult	Immature	Immature	Adult	
Primaries	Outermost primary similar to	and as long as or longer	than the adjacent primary		
다 나 한 문 다 다 한 번 [1] 문 다 한 한 번 다 한 번 다 다 한 번 다 다 다 다 다 다 다 다 다	Outer webs black	Outer webs dark blac	kish brown		
Tertials	Shiny black and bluntly pointed; approximately 20 mm. longer than most secondaries	Dark brown and poin	ted; may be faded at their tips	Very dark blackish brown; tips bluntly pointed; usually less than 20 mm. longer than most secondaries	
Tertial coverts	Shiny black	Dark brown; noticeat faded at their tips	ly narrower than those of adults;	often Very dark blackish brown; smoothly rounded tips	
Greater, middle, and lesser coverts	Entirely black; appear smooth	Dark brown; most gr often appear rough	eater coverts are faded at their tip	s; they Very dark blackish brown; some are slightly faded at their tips; all appear smooth	



Figure 110. Adult male surf scoter



Figure 111. Adult female surf scoter



Figure 112. Immature surf scoter

## WHITE-WINGED SCOTER

#### Age Determination

Immatures of both sexes are generally a lighter brown than adult females, but do intergrade somewhat. On immatures, the tertials and tertial coverts usually have some faded fraying at their tips. Similar light-colored fraying is often present among the scapulars. The greater coverts often have much less white at their tips than those of adults and sometimes they are entirely brown.

#### Sex Determination of Adults

Adult males can be readily identified by the black of all upperwing feathers except for the secondaries and the outer half of their greater coverts which are white. The sharply defined black bases of the secondary coverts create a saw-toothed appearance. There is no evidence of fading or fraying on either tertials or tertial coverts. Adult females are similar except that the upperwing is a very dark brown rather than black. It may be necessary to tilt the wings and view them closely to see that they are not black. Approximately 90% of adult females have a notch-length of less than 274 mm. and approximately 90% of adult males are longer.

Wing Character	Male		Female	Female	
	Adult	Immature	Immature	Adult	
Tertials	Shiny black, tips are blunt and rounded	Dark brown, tips are (	pointed and usually frayed	Dark brown, tips are blunt and rounded	
Greater tertial coverts	Broadly rounded, black	Narrow slightly towar brown	d tips which are usually frayed; dark	Broadiy rounded, dark brown	
Greater secondary coverts	About 1/2 of exposed portion white; remaining basal portion black on a diagonal, giving saw-tooth effect	Dark brown; some wi amount of white varie	nite at tips, usually as round spots, bu s among individuals	About 1/2 of exposed portion white; remaining basal portion very dark brown approximately straight across	
Middle and lesser coverts	Broadly rounded and entirely black	Narrow toward tips gi trapezoidal appearance	ving individual coverts a triangular to e; tips usually frayed	Broadly rounded and entirely very dark brown	



Figure 113. Adult male white-winged scoter



Figure 114. Adult female white-winged scoter



Figure 115. Immature white-winged scoter

# **COMMON EIDER**

Wing	Male		Female	Female	
Character	Adult	Immature	Immature	Adult	
Tertials	Entirely white or, in sub-aduits (yearlings), tips mottled with white; pronounced curvature; acutely pointed		sually without edging, but with er sharp; usually frayed and often	Dark brown with light edges and tips; slightly curved; bluntly pointed	
Greater tertial coverts	Broadly rounded, entirely white; black mottled on sub-adults	Narrow toward tips, which trace to a band of light edgi	may be somewhat ragged, with a ng	Broadly rounded, dark brown, broad arc of pale reddish brown edging	
Greater secondary coverts	Black with white bases; tips of more distal often white	Dark brown, usually with only traces of light brown edging		Dark brown, many white- tipped; rest tipped with pale reddish brown	
Middle and lesser coverts	Entirely white on adults; white with some black mottling along edges on	Narrow toward tips, dark brown with a variable amount of light brown edging; edging usually more obvious on females but sexes intergrade		Broadly rounded, dark brown, heavy pale reddish brown edging	
	sub-adults	Rarely one or more white feathers			



Figure 116. Adult male common eider



Figure 117. Adult female common eider



Figure 118. Sub-adult male common eider



Figure 119. Immature common eider

# KING EIDER

This species occurs only casually in the more northern states of the Atlantic Flyway. Although common in Alaska, few are shot. Only a few wings from known-aged birds were available for study. Therefore, although the information presented here is probably reliable, it should be used with caution. At present, a serious problem with king eiders is the lack of a reliable method for separating females and immatures of this species from the same age and sex classes of common eiders.

Wing Character	Male		Female	Female	
	Adult	Immature	Immature	Adult	
Tertials	Entirely black, sharply curved, and acutely pointed	Very dark brown, usually tips are rather sharply p	/ edged with pale brown at tips only; pinted, often frayed and/or notched	Very dark brown, slightly curved, and acutely pointed	
Greater tertial coverts	Broadly rounded and black	Usually narrowly edged	with pale brown; often frayed at tips	Broadly rounded, very dark brown, broad pale brown edging	
Greater secondary coverts	Black, often with some white tipping	Very dark brown; many adult female	white-tipped; and similar to those of	Very dark brown, many white tipped; rest solid brown slightly faded at tips	
Middle and lesser coverts	Entirely white except for the leading edge of the wing	Similar to adult female t narrower	ut edging is darker and somewhat	Broadly rounded, very dark brown, broad pale brown edging	



Figure 120. Adult male king eider



Figure 121. Adult female king eider



Figure 122. Sub-adult male king eider



Figure 123. Immature king eider

# RUDDY DUCK

Wing Character	Adult	Immature
Tertial coverts	Broadly rounded at tips	Somewhat squared at tips, appearing trapezoidal
Tertials	Broad-tipped, curved and drooping	Straight, often somewhat frayed at their tips
Middle coverts	Rounded and smooth-edged	Slightly trapezoidal, often rough-ended



Figure 124. Adult ruddy duck



Figure 125. Immature ruddy duck

# FULVOUS WHISTLING DUCK

Wing Character	Adult	Immature
Greater coverts	Broadly rounded and with a trace of fading at their tips	Narrow to pointed tips that have a trace of fading
Tertials	Broadly rounded; often a faint trace of fading that their tips	Narrowly rounded to pointed, often slightly faded at their tips
Lesser coverts	Broadly rounded with very little fading at the tips	Narrow toward their tips which are often faded.



Figure 126. Adult fulvous whistling duck



Figure 127. Immature fulvous whistling duck

# **BLACK-BELLIED WHISTLING DUCK**

Wing Character	Adult	Immature
Greater coverts	Entirely white and broadly rounded at their tips	White but slightly mottled near their tips which are pointed
Tertials	Dark olive color; bluntly rounded at their tips	Dark olive color, but usually slightly pointed and frayed at their tips
Lesser coverts	Broadly rounded olive and usually with narrow white edging	Usually taper to a point and are without edging



Figure 128. Adult black-bellied whistling duck



Figure 129. Immature black-bellied whistling duck

# APPENDIX: KEY TO DUCK SPECIES

From each pair of contrasting statements choose the one that best describes the wing in hand. Each choice leads to an additional choice until the species is identified. For example, a wing described by statements 1(b), 6(a), 7(a), 8(a), and 9(a) is that of a mallard.

1(a).	Upper wing: primaries, secondaries, tertials, and their coverts: all an unpatterned black or dark brown to gray-brown
1(b).	Upper wing: primaries, secondaries, tertials, and their coverts not uniform in color or pattern
2(a).	Notch-length 155 mm. or shorter; primaries strongly curved ventrally; some underwing middle coverts whiteRuddy duck
2(b).	Notch-length 180 mm. or longer; primaries only slightly curved ventrally; underwing coverts uniformly dark
3(a).	Outermost primary black with inner web narrowing to about 5 mm. for approximately 70 mm. from its tip; or dark brown and about half the width of adjacent primariesBlack scoter
3(b).	Outermost primary black, brown or blue and approximately the same width as adjacent primaries
4(a).	Outerweb of next to outermost primary narrows abruptly 30 mm. to tip; tertials solid black or dark brown (usually with a reddish cast) and narrow light edgingOldsquaw(part)
4(b).	Outerweb of next to outermost primary tapers gradually over length; tertials blue, black, or brown
5(a).	Outermost primary as long or longer than the next primary; notch-length 212 mm. or longerSurf scoter
5(b).	Outermost primary varies from longer to shorter than next primary; often bluish; notch-length 203 mm. or shorter
6(a).	Some secondaries part blue, green, or purple7
6(b).	Secondaries not blue, green, or purple16
7(a).	Some secondaries all or part blue or purple8
7(b).	Some secondaries part green12
8(a).	Blue bordered front and back by white on both the greater coverts and the trailing edge of the secondaries9
8(b).	Blue bordered front or back (not both) with white10
9(a).	Tertials straight, brown with light edging, or reddish brown grading into silver-gray; underwing whiteMallard
9(b).	Tertials curve outward, usually blue; middle and lesser coverts white or brown; underwing part darkSteller's eider

10(a).	Greater, middle, and lesser coverts brown; tertials longer than secondaries; underwing whiteA. black & mottled ducks <sup>1</sup>
10(b).	Greater, middle, and lesser coverts blue or bluish; tertials approximate secondaries in length; underwing not white11
11(a).	Trailing edge of secondaries white; underwing barredWood duck
11(b).	Trailing edge of secondaries dark; underwing darkHarlequin duck (part)
12(a).	Middle and lesser coverts blue
12(b).	Middle and lesser coverts not blue14
13(a).	Primary shafts white; notch-length 210 mm. or longerN. shoveler (part)
13(b).	Primary shafts brown; notch-length 205 mm. or shorterBlue-winged & cinnamon teals
14(a).	Greater coverts banded with cinnamon; trailing edge of secondaries banded with white; outerweb of most distal tertial longitudinally striped with black or brown
14(b).	Greater coverts banded with black; trailing edge of secondaries banded or unbanded; outer web of most distal tertial white or whitishA.wigeon(part)
15(a).	Notch-length 200 mm. or lessGreen-winged teal
15(b).	Notch-length 240 mm. or moreN. pintail (part)
16(a).	Three or more secondaries white or whitish17
16(b).	Secondaries (exclusive of trailing edge or flecking) not white
17(a).	Some greater coverts black; none white
17(b).	Some greater coverts are white or partly so
18(a).	White confined to 3 or 4 secondaries next to tertials; others cinnamon or light edged with internal patterns; underwing white
18(b).	Most secondaries white, banded with black near their tips; upperwing covert black or dark brown often flecked with white; underwing partly dark19
19(a).	White of upperwing confined to secondariesLesser scaup
19(b).	White of upperwing extends to primariesGreater scaup
20(a).	All upperwing secondary coverts so heavily vermiculated with white as to appear whiteCanvasback (part)
20(b).	Some upperwing secondary coverts not white, none vermiculated
21(a).	White on secondaries does not reach the shafts; tertials black with central white stripesHooded merganser
21(b).	White extends to the shaft or beyond; tertials black, dark gray, or white with black margins
22.(a)	Tertials black; notch-length 180 mm. or lessBufflehead
22(b)	. Tertials variable; notch-length 190 mm. or more23
23(a).	Underwing coverts all solid black, gray, or brown

23(b).	Underwing coverts mostly white; upperwing middle and lesser coverts white, black, or gray
24(a).	Middle, lesser, and marginal coverts are a uniform black or brown; notch-length 245 mm. or longerWhite-winged scoter
24(b).	Middle and lesser coverts white, or black washed with white or gray; notch-length 240 mm. or less
25(a).	Black bases extend over more than half of each greater secondary covertBarrow's goldeneye
25(b).	Black bases extend over less than half of each greater secondary covertCommon goldeneye
26(a).	Black bases of secondaries are exposed on a normally spread wingRed-breasted merganser
26(b).	Black bases of secondaries are covered on a normally spread wingCommon merganser
27(a).	Secondaries gray, usually with white tips and a dark sub-terminal band28
27(b).	Secondaries brown or black, without white trailing edge
28(a).	All upperwing coverts dark brown to black; tertials dark brown to black with faint greenish sheenRing-necked duck
28(b).	All upperwing coverts gray to gray-brown, may vary from plain to heavily flecked and/or vermiculated with white; tertials vary from gray-brown with or without flecking to white well vermiculated with dark gray
29(a).	Secondaries black or mostly so
29(b).	Secondaries brown or brownish
30(a).	Tertials white or mostly soCommon eider (part)
30(b).	Tertials black, olive, or mostly brown
31(a).	Tertials black
31(b).	Tertials olive or mostly brown
32(a).	Tertials sharply curved; middle and lesser coverts black, black and white, or whiteKing eider (part)
32(b).	Tertials straight; upper wing black with most coverts washed with dark cinnamon; underwing entirely blackFulvous whistling duck
33(a).	Tertials olive; bases of primaries and secondaries white; underwing blackBlack-bellied whistling duck
33(b).	Tertials mostly brown; outer web of most distal white; pale barring on underwingA. wigeon (part)
34(a).	Primary shafts white; underwing whiteN. shoveler (part)
34(b).	Primary shafts brown; underwing dark and/or heavily barred35
35(a).	Trailing edge of secondaries white; greater coverts light edged
35(b).	Trailing edge of secondaries washed with buff
	Trailing edge of secondaries washed with buff

-

37(a).	Tertials sharply curved	King eider (part)
37(b).	Tertials slightly curved	.Common eider (part)
38(a).	Middle and lesser coverts dark brown with some well-defined buff edging	.Common eider (part)
38(b).	Middle and lesser coverts dark brown well washed with pale buff	Oldsquaw (part)

<sup>1</sup> Mottled ducks occur only in southern Florida and the Gulf coast west to include Texas. American black ducks are rare in this area.

ł

<sup>2</sup> The specula of all redheads are recognizably lighter gray than those of adult female and both sexes of immature canvasbacks.

National Wetlands Research Center Library



NATIONAL WETLANDS RESEARCH CENTER LIBRARY 700 Cajundome Blvd. Lafayette, LA 70506-3152